

#### Neutron Science at ESS

A. Hiess

European Spallation Source AB
Neutron Science Division
Lund, Sweden



#### outline

- Neutrons as a tool for science
- Unique ESS capabilities
- Neutron Scattering Systems and Neutron Science







#### Neutrons

1932: Chadwick discovers "a radiation with the more peculiar properties", the neutron.

Cliff Shull: where are the atoms?





# France CH Germany

UK

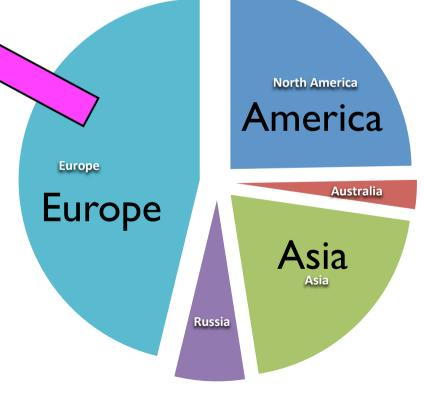
**United Kingdom** 

Germany


### publications european

5000 - 6000 researchers 2000 publications per year

ILL (80M€, 500p) per year: 7500 days requested 3500 days allocated 1000 visitors 1000 experiments 650 publications

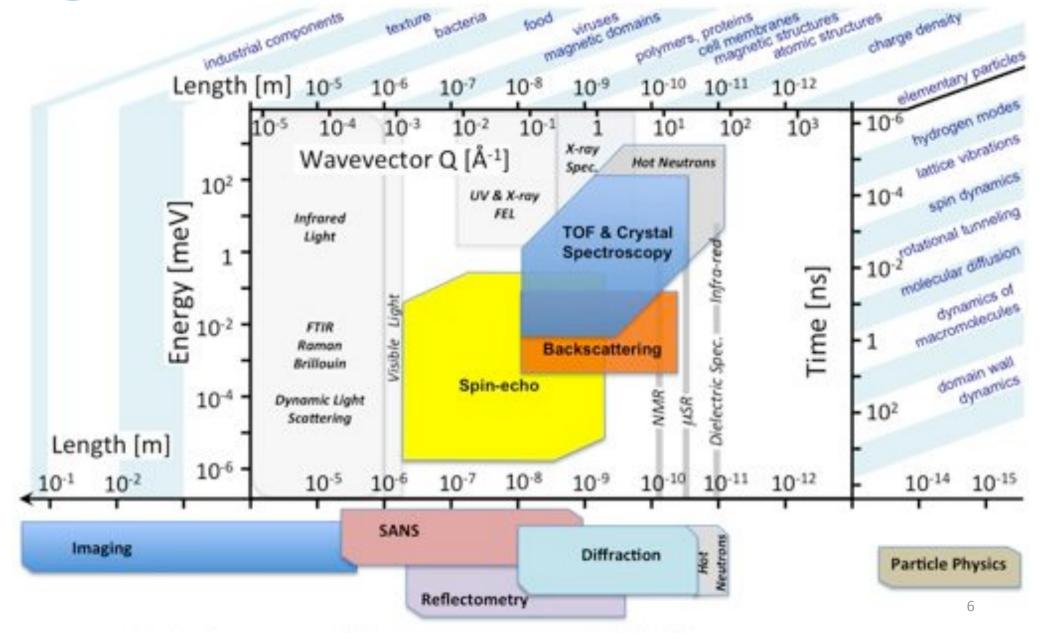


data: ESFRI, KFN





#### Length and energy scales

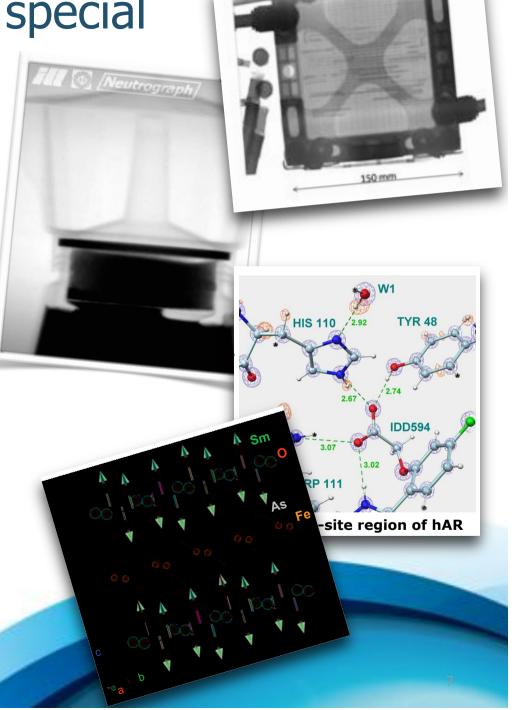





#### EUROPEAN SPALLATION Neutrons are special

- **charge neutral:** deeply penetrating ... except for some isotopes
- nuclear interaction: cross section depending on isotope (not Z), sensitive to light elements.
- spin S = 1/2: probing magnetism
- unstable  $n \rightarrow p + e + \underline{v}_e$  with life time  $T \sim 900s$ ,  $I = I_0 e^{-t/T}$
- mass: n ~p; thermal energies result in non-relativistic velocities.

$$E = 293 \text{ K} = 25 \text{ meV},$$
  
v = 2196 m/s ,  $\lambda$  = 1.8 Å






neutron radioand tomography

neutron absorption μ is different to x-ray:

 $I = I_0 e^{-\mu . d}$ 

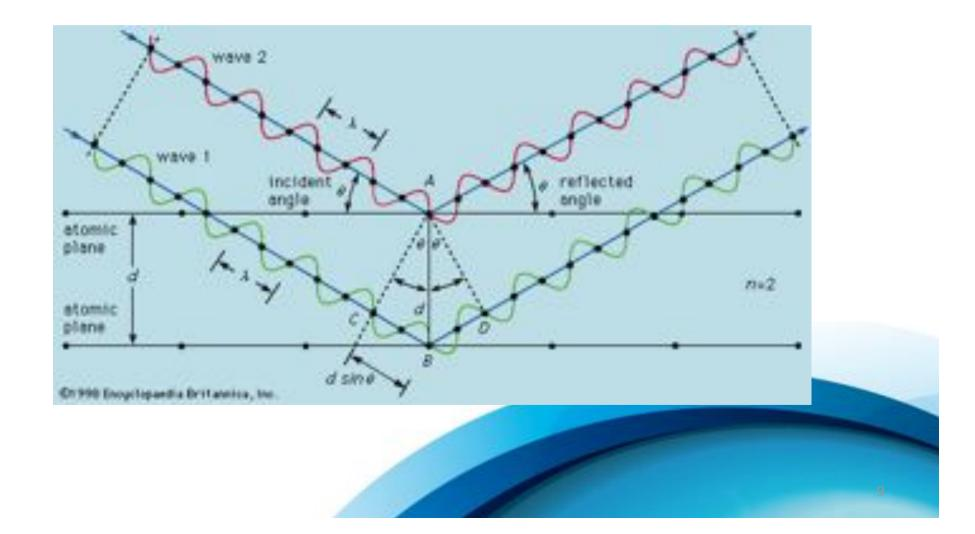
 Strong contrast for hydrogen and deuterium.

• not increasing with Z<sup>2</sup>



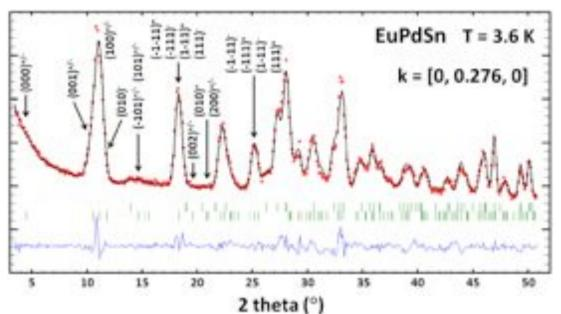


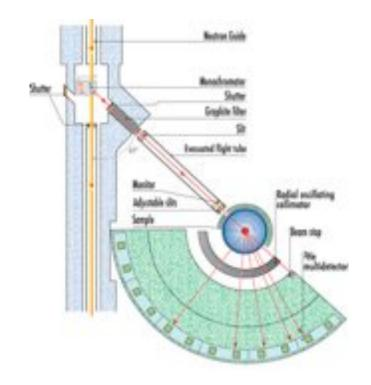
### Bragg law





#### diffraction






$$\lambda = 2d \sin \theta$$

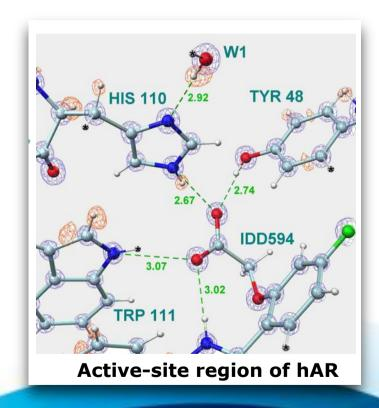
 $I(Q) \sim |F_N|^2 + |F_M|^2$  $F_N = \sum b \exp (i Q r)$ 



# neutron diffraction: elastic scattering



magnetic structures



hydrogen in organic materials



# neutron spectroscopy: inelastic scattering


$$I(\mathbf{q},E) \propto S(\mathbf{q},E) = \langle n \rangle \chi''(\mathbf{q},E)$$

- I(q,E): observed neutron intensity.
- S(q,E): scattering function; FT(spin-spin-correlation function)
- $\chi''(\mathbf{q}, E)$ : microscopic magnetic susceptibility.
- <n>: temperature (Bose) factor.
  - momentum (Q) and energy (E) dependent microscopic information on the dynamics.



# dancing benzene on graphene

 Does the benzene hope from position to position or move freely?



Benzene/graphite Conventional systems Unrestricted. continuous Static barrier limited hopping. diffusion regime. Quadratic at (AK) Sinusoidal & (AK) x (A)

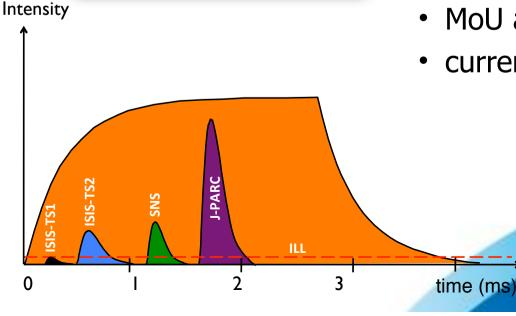
by P. Fouquet



#### ESS project: key facts

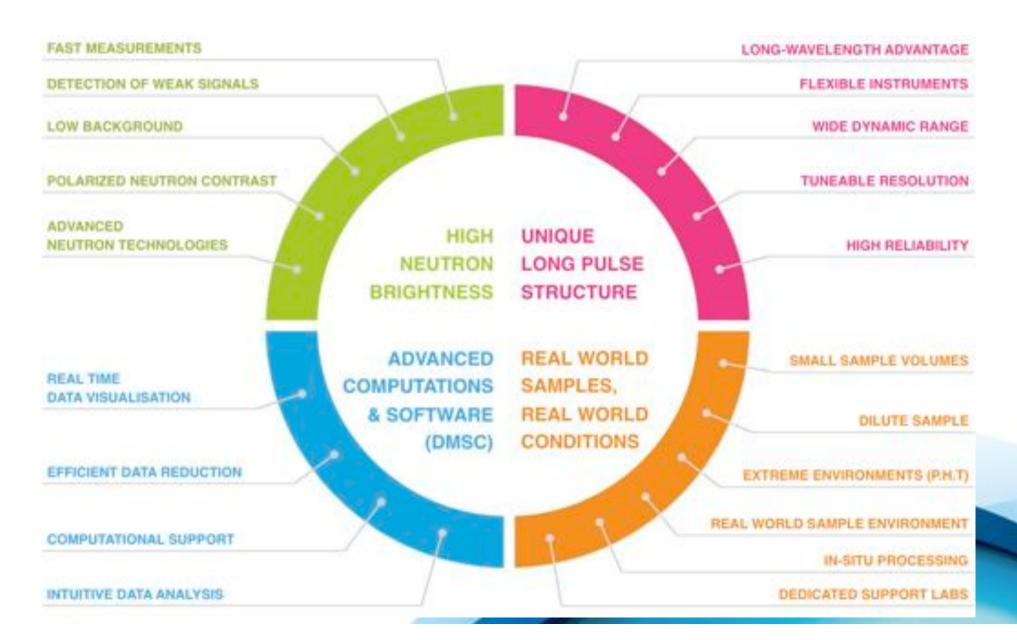


- 5MW long-pulse neutron source.
- First neutrons in 2019 on 7 instruments.
- 22 instruments by 2025
- ESS will be user facility.
- Total cost 1478 M€; funding negotiation
- MoU agreed with 17 european countries
- currently in pre-construction phase





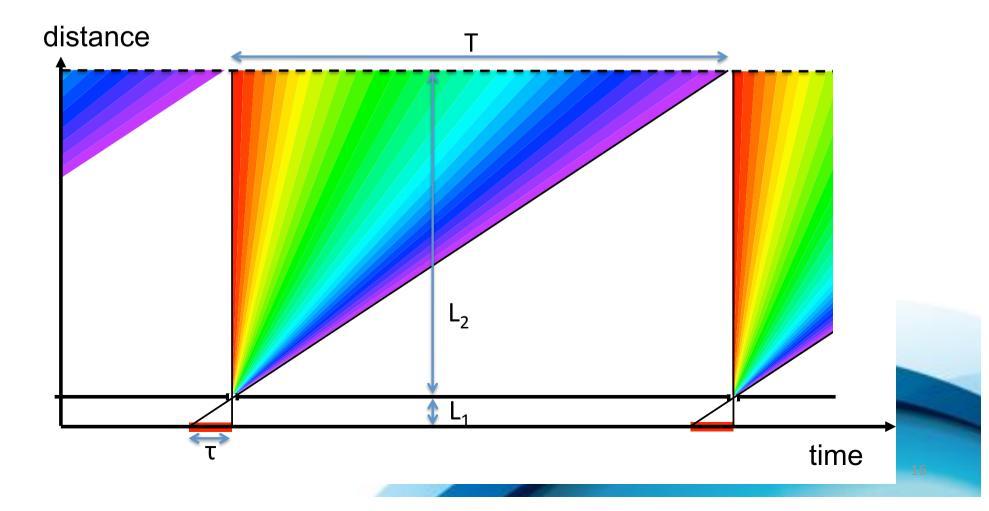
#### unique capabilities of ESS

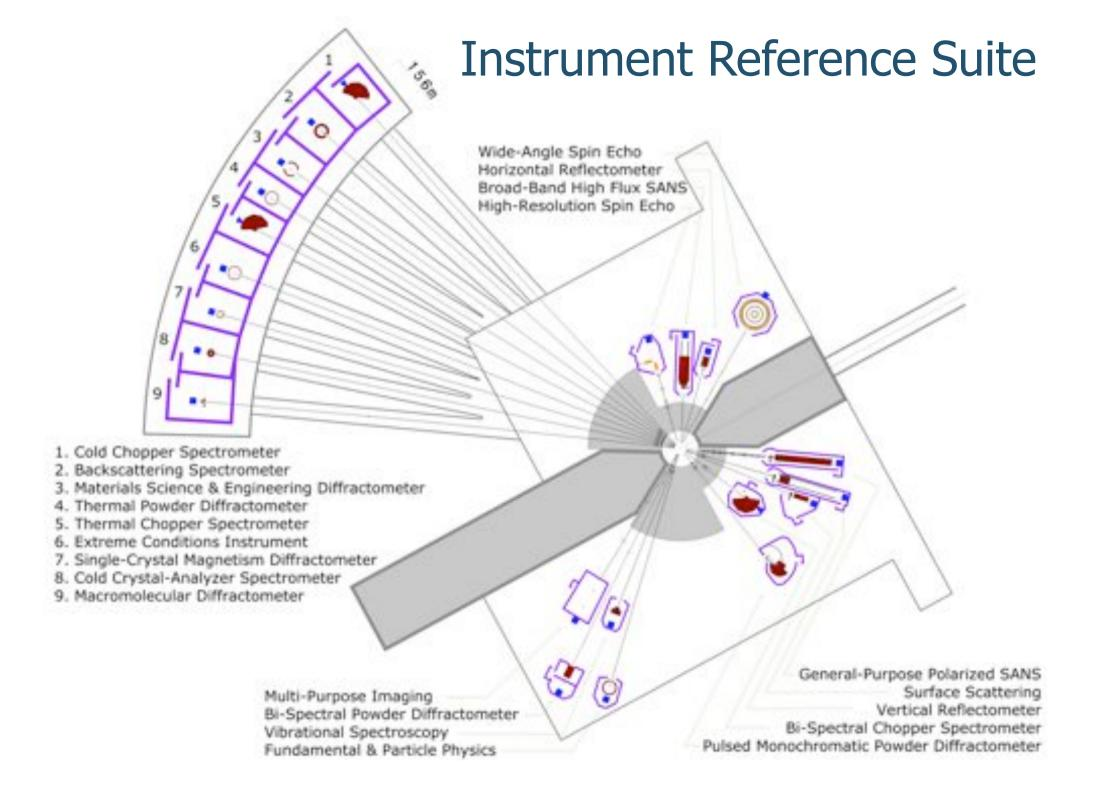




#### Time distance diagram

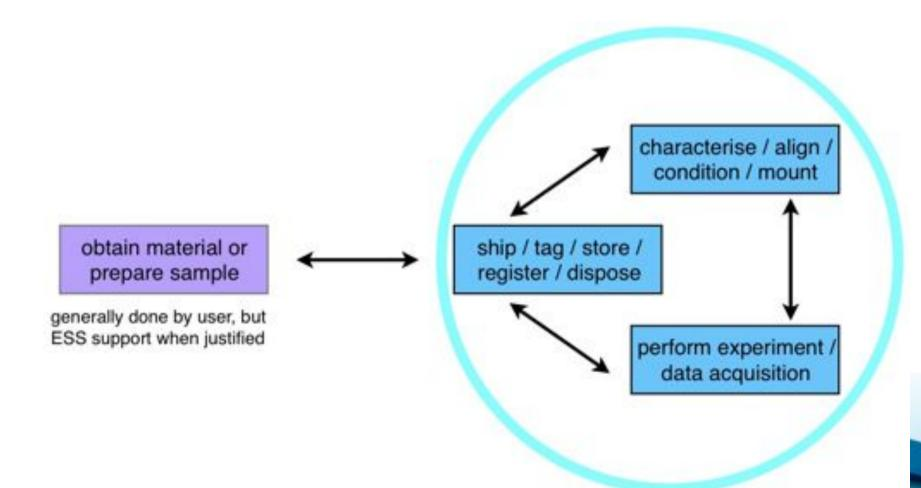
• Time distance diagram of white beam instrument with Pulse shaping chopper .







#### users and sample





## Neutron Scattering Systems and Neutron Science

BUILDING Neutron Scattering Systems

Instrument Concepts: define the 'best' instruments to be build

Instrument Construction: build the 'selected' instruments

Neutron Technologies: detectors, chopper, optics, sample

environment, electrical engineering

Data Management and Software Center

Neutron Science Support Facilities

DOING Neutron Science Activities

Science Focus Areas: life science, chemistry, magnetism, engineering,

geo-science, fundamental physics

Community: science symposia, ESS S&S, sponsoring, outreach

- Industrial R&D using neutrons

Ext. funded Research



#### Science Symposia







13 Science Symposia
More than 300 people participating
Real Input into the planning of ESS

rirst Annual NBIA Meeting on ESS Science

from 27 June 2011 to 01 July 2011 (Europe/Copenhagen) The Niels Bohr International Academy
Finned Concenhagen Improve

#### Overview

Confirmed Speakers
UPDATED Scientific

Abstract Book


MOLARIS Compendiur

Registration

Picture

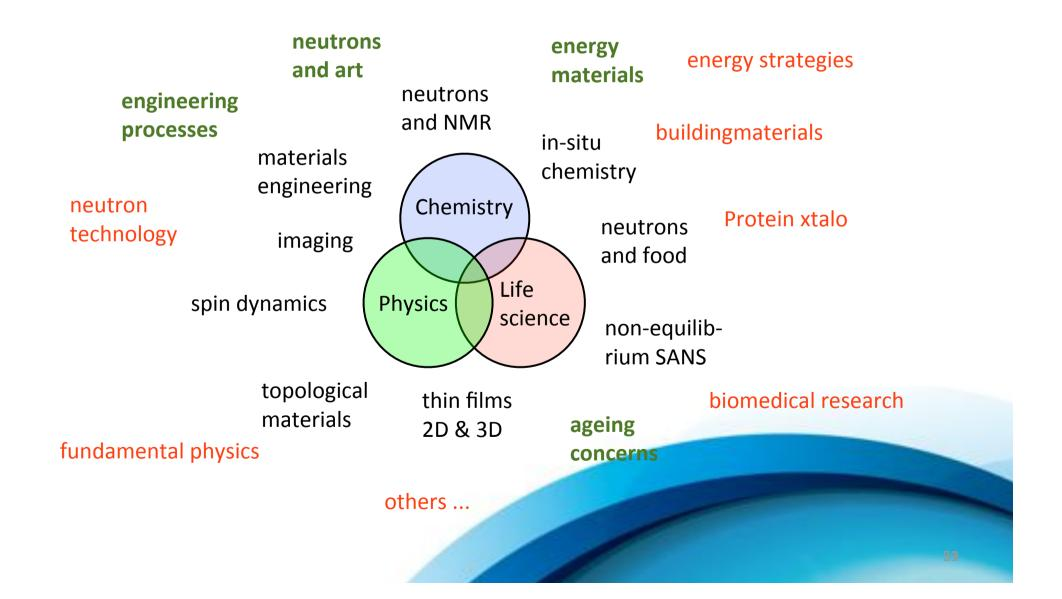
Picture\_B&W








#### Topics Science Symposia





# Key findings from symposia

- Where is science going and what are the experimental challenges?
- Which instruments are needed?
- What else (alternative techniques, infrastructure) ?





#### summary tables

	Scientific challenges	Instrumental requirements	Other techniques and infrastructure requirements
Spin dynamics of correlated systems A Boothroyd Abingdon, UK Feb. 2012	Emergent quasi- particles Small samples under extreme conditions (high B, low T, high p). Users will not all be 'professional users'. Mapping single crystal excitations.	Cold direct geometry chopper spectrometer (super-LET/INS). Thermal direct geometry chopper spectrometer (super-Merlin). Extreme environment spectrometer. µeV resolution SANS. Polarised neutrons as option on all instruments. Focus on what ESS is good at (avoid doing 'everything'). Avoid 'niche' instruments. Envisage event-mode recording.	Central support facilities. Advanced data analysis. Neutron spectroscopy remains 'standard tool' only complemented by RIXS, IXS and ARPES.
NMR meets neutron scattering H. Bordallo Copenhagen, DK June 2011	Inelastic: rotational tunneling spectroscopy; low frequency excitations in glasses and molecular magnetism. Quasi-elastic scattering: diffusion in soft matter and biorelated molecules; liquids; critical scattering.	Backscattering and NSE instruments to complement TOF instruments for high E resolution. Vibrational spectroscopy (Lagrange or TOSCA type) for high energies.	Scientific support facilities (deuteration). In-situ analysis (x-ray, thermal analysis, bulk measurements). MD modelling efforts.
Neutrons and food W. Bouwman Delft, NL Feb 2012	Nano- to millimeter structural information as a function of external parameters. 'Dirty systems'	Variety of neutron techniques: SANS, reflectometry, SESANS, INS, tomography. Incorporate flow set- up & complementary techniques	Deuteration required. Labs close to instruments. Sample environment. In-situ characterisation. Analysis support. Rapid access. Try first experiments

	Scientific challenges	Instrumental requirements	Other techniques and infrastructure requirements
Off-specular neutron scattering M. Sferrazza Leuwen, BE Jan. 2012	Separating bulk and surface properties in 2D and 3D; nanoscale magnetism and soft matter. Lateral structures	Several complementary SANS instruments; one GISANS; Sergis-type reflectometer with TOF option; polarised neutrons; small samples; Optimise signal to noise. Dedicated instruments (no compromises in combining too much)	Advanced analysis tools.
Materials Engineering Shu Yan Zhang RAL, UK Dec 2011	Nuclear Power Research Advanced materials investigations Strain and imaging Industrial user	Better penetration Better spatial resolution Faster dynamics Detectors: coverage, resolution, small angle Diffraction & Imaging	Automated sample handling More lab space
Neutron Imaging Lehmann Bad Zurzach, CH April 2012	Plant soil systems Concrete and water Battery Research	Flexibility for broad user community High cold intensity Highest spatial resolution Energy resolution	Various sample environment

	Scientific challenges	Instrumental requirements	Other techniques and infrastructure requirements
Non-equilibrium SANS S. Egelhaaf Lund, SE Feb 2012	Sample in more complex situations and non-equilibrium as used in industry processes and in biology. Contrast variation by deuteration and complementary techniques	Instruments for small samples but complex (large) sample environment. Combine SANS with other techniques (light scattering) and neutron methods (imaging). Large Q range and resolution	Requires external time- and space- dependent 'fields' such as T, B, E, shear. Provide in-situ techniques and ex-situ support labs close to instruments. Robotics for sample change. Reliability and reproducibility in measurements.
Topological materials T Fennell Grenoble, FR Oct. 2011	Universality classes in frustrated systems. Quantitative lifetime. measurements. Smaller samples (for new materials); extreme environment. Many experiments will be 'standard' independent of 'scientific fashions'.	Optimse signal to noise. Optimse on current science case but keep flexibility Survey and 'zoom in' Flexible test beamlines for new concepts, non-standard, training	RIXS might cover higher energies, but neutrons for 'standard and high resolution measurements.  Advanced analysis and modelling support (theory consortium).  Flexible access and inhouse research to liaise with university groups.  Promote student access and long term visits.  Expert groups required for instrument developments.  Sociological study to get outside view.



# Science and experimental challenges

- 'real' samples: diluted, complex, small, bad.
- several length and energy scales; hierarchy
- fast ... reactions, processes, non-equilibrium.
- measure in extreme environment: T, B, p, humidity
- in-frequent and strongly engaged users.





### EUROPEAN SPALLATION SOURCE

#### Which instruments

- optimize for signal-to-noise
- optimize (not only) for small samples
- polarisation as option (only)
- avoid 'eierlegende Wollmilchsau'
- avoid niche-only instruments
- focus on what ESS is good at: cold and cold/thermal neutrons
- provide necessary suite for user needs; enable 'integral' science.
- easy-to-use and increased flexibility; tune resolution by chopper
- sequential or parallel coverage of S(E,Q):
   mapping and 'zooming' instruments; mulitple E resolutions
- combine other exp. techniques (in-situ and ex-situ)





#### What else?

- reliability and reproducibility of experiments
- adequate access modes (rapid, long term, with additional support)
- data reduction, analysis, modeling ... accessible for users in need
- additional scientific support labs
- more support for in-frequent users
- encourage users to get involved (students, visiting scientists)

